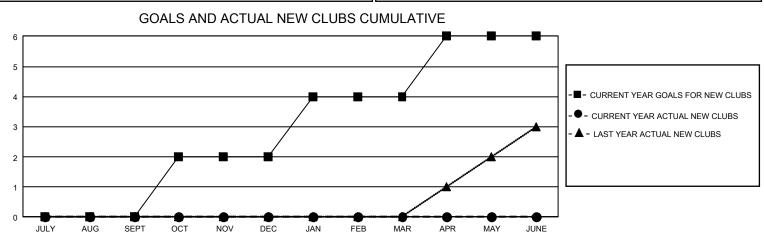


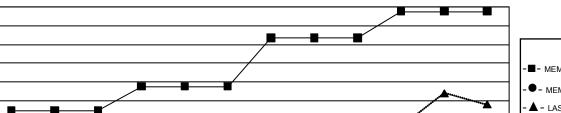
GAT MONTHLY MEMBERSHIP PROGRESS REPORT

GMT Constitutional Area 1, Group L

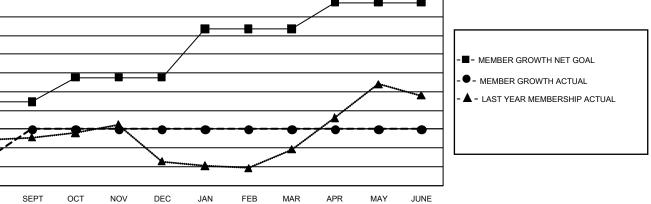
REPORT DOES NOT INCLUDE CLUBS IN UNDISTRICTED AREAS.

Clubs				Members			
RESULTS FOR 2022-2023				RESULTS FOR 2022-2023			
QUARTER	NEW CLUB GOAL	NEW CLUBS	DROPPED CLUBS		MBER GROWTH NET GOAL	MEMBER GROWTH ACTUAL	DROPPED MEMBERS ACTUAL (including transfers)
JULY/AUG/SEPT	0	0	1	JULY/AUG/SEPT	73	77	142
OCT/NOV/DEC	6	0	0	OCT/NOV/DEC	65	0	0
JAN/FEB/MAR	6	0	0	JAN/FEB/MAR	130	0	0
APR/MAY/JUNE	6	0	0	APR/MAY/JUNE	70	0	0





GOALS AND ACTUAL MEMBERS CUMULATIVE



DROPPED CLUBS: 1		32 CLUBS OF 218 ADDED 1 OR MORE NEW MEMBERS	GENDER DISTRIBUTION		
			MALE	3,217 (47.14%)	
			FEMALE	3,608 (52.86%)	
DROPPED MEMBERS			NON BINARY	0 (0.00%)	
DECEASED	40		PREFER NOT TO ANSWER	0 (0.00%)	
CLUB CANCELLED	0		TOTAL FAMILY UNIT MEMBERS 1,007		
OTHER	102	CLICK HERE FOR		,	
TOTAL	142	CUMULATIVE MEMBERSHIP DATA	FAMILY MEMBERS PAYING HALF DUES 534		

150

100

50 0 -50 -100 -150

JULY

AUG